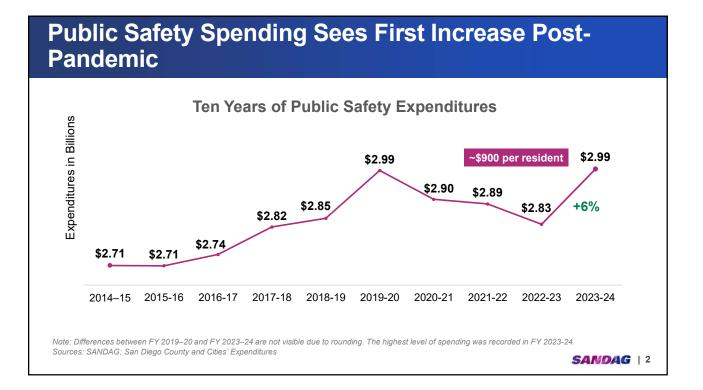


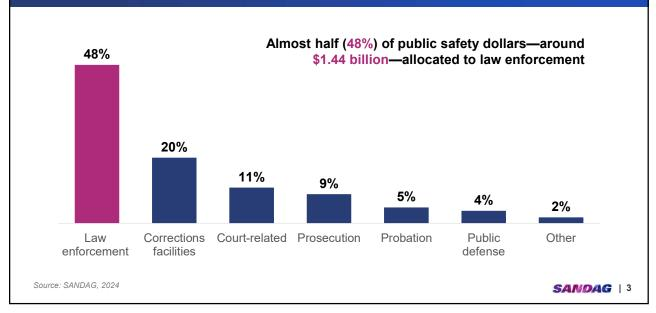
#### Public Safety Allocations in the San Diego Region FY 2023-24

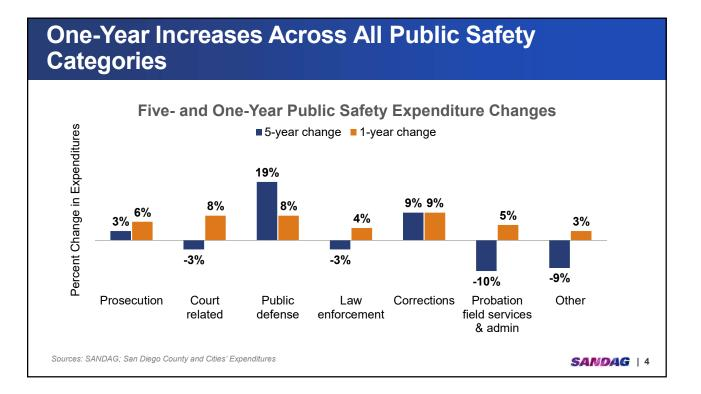
July 2025

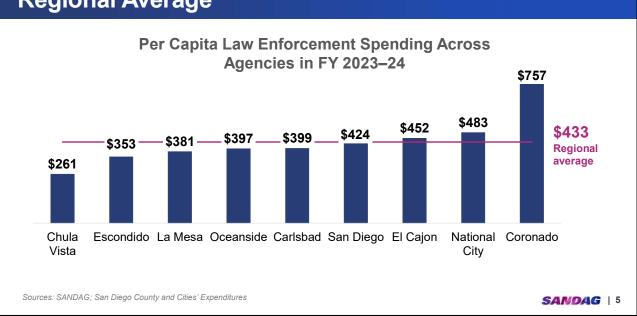
Public Safety Committee | Item 5 Dr. Octavio Rodriguez Ferreira Principal Criminal Justice Researcher July 18, 2025



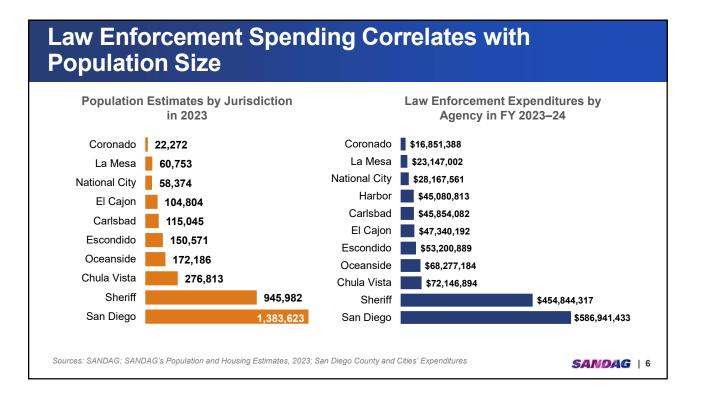
## Half of Public Safety Dollars Spent on Law Enforcement

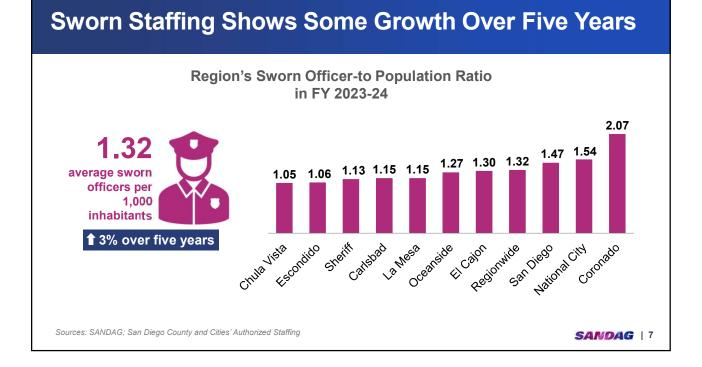






# Agency Expenditures Largely Consistent with Regional Average





#### **Most Agencies Exceeded Budgeted Overtime** Variation Between Budgeted and Actual Overtime by Law Enforcement Agency in FY 2023-24 134% Expenses in Millions \$180.87 110% 86% 62% 30% 23% 20% 16% 9% \$112.44 Wational City Harbor Police 1.3 M853 ChulaVista Escondido SanDiego \$1 Calor Callsbad Sherift Overtime Spent Note: All but Coronado and Oceanside reported exceeding their overtime budgets SANDAG | 8 Sources: SANDAG; San Diego County and Cities' Expenditures

### Stay connected with SANDAG

- Explore our websites:
  - > SANDAG.org/cj
  - > OPENDATA.SANDAG.org

Email: oro@sandag.org

